Features

Switching Regulator

- Efficiency up to 93%, no need for heatsinks
- High voltage input range, up to 50V
- Short Circuit Protection, Thermal Shutdown
- All-in-one solution, no external components required



R-78HB/W

0.5 AMP SIP3 Wired Single Output







IEC60950-1 Certified EN60950-1 Certified EN55022 Certified

Description

The R-78HBxx/W-Series high efficiency, high input voltage switching regulators are ideally suited to replace 78xx linear regulators. The efficiency of up to 93% means that very little energy is wasted as heat so there is no need for any heat sinks with their additional space and mounting costs. A wide input voltage range allows the full stored energy utilization of standard 12, 24 and 36V batteries as well as COB LED drivers. No external components are required to make a complete regulated, short-circuit protected supply. A built-in protection diode allows high capacitive loads. Typical applications include Auxiliary fan CV power supplies powered from CC LED drivers, industrial, aerospace and battery powered applications.

Selection Guide					
Part Number	Input Voltage Range ⁽²⁾	Output Voltage	Output Current	Efficiency typ @ min Vin.	Max. Capacitive Load (1)
	(VDC)	(VDC)	(mA)	(%)	(μ F)
R-78HB5.0-0.5/W	9-72	5.0	0.5	86	100/6800
R-78HB12-0.5/W	17-72	12	0.5	93	100/6800

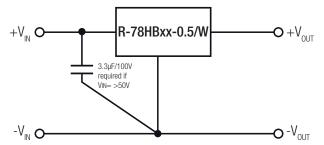
Notes:

Note1: with normal start-up time an no external components = $100\mu F$ with <1S start-up time = $6800\mu F$

Specifications (measured at TA= 25°C, full load, nominal input voltage and after warm-up)

BASIC CHARACTERISTICS				
Parameter	Condition	Min.	Тур.	Max.
Input Voltage Range (2)	5Vout	9VDC	48VDC	72VDC
	12Vout	17VDC	48VDC	72VDC
Short Circuit Input Current			15mA	25mA
Quiescent Current	Vin = 48VDC, 10% load	1mA		5mA
Internal Power Dissipation			0.65W	
Operating Frequency Range	full load	120kHz		800kHz
Efficiency			see Sele	ction Guide
Minimum Load (3)		10mA		
Output Ripple and Noise			20mVp-p	60mVp-p

Typical Application Circuit



Notes:

Note2: The converter has built in soft start circuit. Rapidly changing the input voltage from VIN_{min} to VIN_{max} can bypass this circuit and damage the converter.

Note3: Operation under no load will not damage the devices, however they may not meet all specifications.

A minimum load of 10mA is recommended.

continued on next page

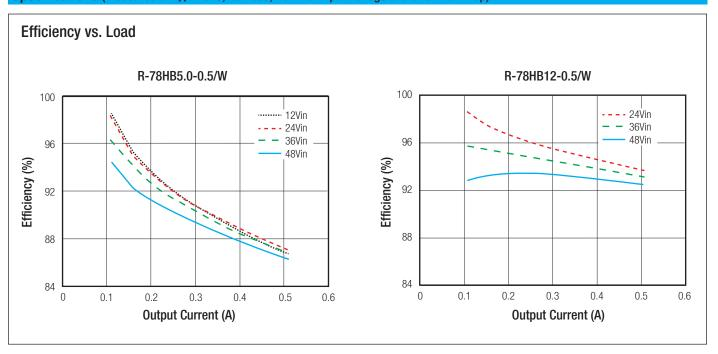
www.recom-power.com REV.: 0/2015 I-1



R-78HB/W

Series

Specifications (measured at TA= 25°C, full load, nominal input voltage and after warm-up)



REGULATIONS			
Parameter	Condition	Value	
Output Voltage Accuracy	100% load	±2% typ. / ±3% max.	
Line Voltage Regulation	Vin= min. to max., full load	0.4% typ. / 1% max.	
Load Voltage Regulation	10% to 100% load	0.3% typ. / 0.6% max.	
Dynamic Load Stability	with 100µF output Capacitor, 100% <-> 50% load	±75mV typ. / ±100mV max.	

PROTECTIONS		
Parameter	Condition	Value
Internal Input Filter		1µF Cpacaitor
Short Circuit Protection (SCP)		continuous, automatic recovery
Optional Protection Circuit	internal structure +V _{IN} Controller	— O +V _{OUT} — O GND



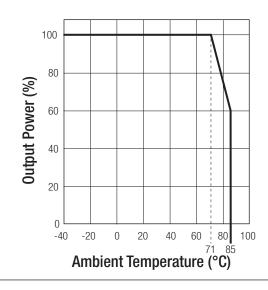
R-78HB/W

Series

Specifications (measured at TA= 25°C, full load, nominal input voltage and after warm-up)

ENVIRONMENTAL			
Parameter	Condition	Value	
Operating Temperature Range	with derating (see graph)	-40°C to +85°C	
Maximum Case Temperature		+100°C	
Case Thermal Impedance		55°C/W	
MTBF	MIL-HDBK 217F, +25°C MIL-HDBK 217F, +71°C	7395 x 10 ³ hours 1242 x 10 ³ hours	

Derating Graph



SAFETY AND CERTIFICATIONS			
Certificate Type	Report / File Number	Standard	
IEC/EN General Safety	SPCLVD1407030-1	IEC/EN-60950-1, 2nd Edition	
EMI Compliance	Condition	Standard / Criterion	
EMC Conducted and Radiated		EN55022, Class B	
ESD		EN61000-4-2, Criteria A	

DIMENSION and PHYSICAL CHARACTERISTICS		
Parameter	Туре	Value
Case Material Potting Material		non-conductive black plastic (UL94V-0) epoxy (UL94V-0)
Package Dimension (LxWxH)		12.1 x 9.7 x 24.0mm
Package Weight		4.5g
	continued on next page	

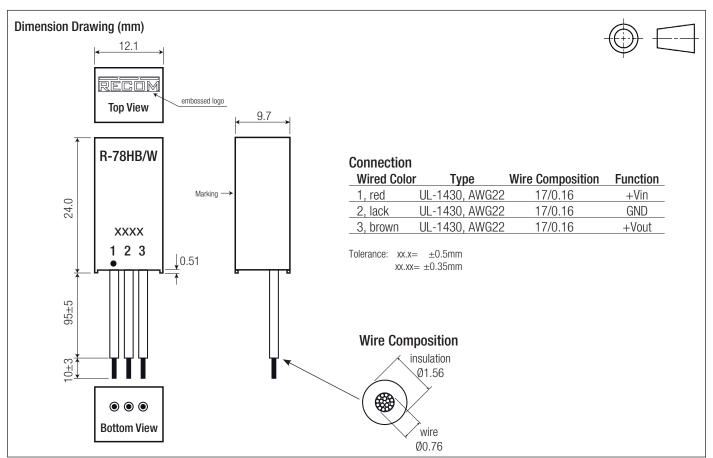
www.recom-power.com REV.: 0/2015 I-3

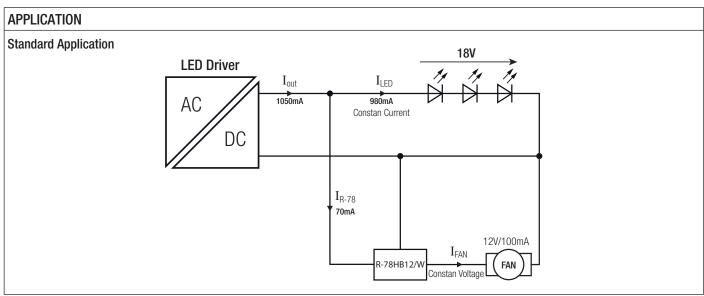


R-78HB/W

Series

Specifications (measured at TA= 25°C, full load, nominal input voltage and after warm-up)





PACKAGING INFORMATION			
Packaging Dimension (LxWxH)	cardboard box	140.0 x 130.0 x 65.0mm	
Packaging Quantity		25pcs	
Storage Termperature Range		-55°C to +125°C	
Storage Humidity	non-condensing	95%, RH max.	

The product information and specifications are subject to change without prior notice. RECOM products are not authorized for use in safety-critical applications (such as life support) without RECOM's explicit written consent. A safety-critical application is defined as an application where a failure of a RECOM product may reasonably be expected to endanger or cause loss of life, inflict bodily harm or damage property. The buyer shall indemnify and hold harmless RECOM, its affiliated companies and its representatives against any damage claims in connection with the unauthorized use of RECOM products in such safety-critical applications.