

## HD SERIES BI-STABLE RELAYS

## Remotely-Operated 300A Disconnect For High-Amperage Circuits



## Description

The HD Series Bi-Stable Relay is designed to deliver and remotely switch vehicle loads. The HD Relay supports remote power switching applications that demand high performance; including high continuous current passage, large inverter loads, and high ambient temperature situations. The HD Relay delivers high performance in a compact size, making it a great choice for heavy-duty vehicles, construction and agriculture equipment, military vehicles, and heavy-duty lifting equipment. The HD Relay is designed for harsh weather, high shock and vibration environments; typical of those found in heavy-truck, marine, and emergency vehicle applications.

The HD Relay provides significant cost and weight benefits by eliminating the need to route heavy copper cables to more conveniently located mechanical only disconnects. Cables can instead be routed directly to loads with the HD Relay positioned close to the battery or in-line with the desired cable routing. Remote control of the HD Relay can then be located in any convenient location on the vehicle with a finewire harness linking the HD Relay to the control switch.

## **Features and Benefits**

- Remotely-operated device eliminates long runs of heavy cable: Minimizes cabling complexity, cost and vehicle weight.
- Bi-stable (latched) operation draws no current in On or Off: eliminates a continuous demand on the batteries.
- LED output wire enables remote indication of relay status Open or Closed.
- Silver alloy contact assure the lowest voltage drop/ resistance and extends cycling life of the device.
- Stainless steel hardware and tin-plated copper contacts maximize resistance in harsh environments.
- Eliminates routing of heavy gauge cables to user-accessible mechanical disconnect switches, lowering system costs
- Supports high-amp intermittent or continuous current loads.

## **Specifications Overview**

Max Voltage:

880086 - 12V DC 880088 - 24V DC

Max Continuous Current: Operating Temperature:

**Ingress Protection:** 

300A (4/0 input & output cable) -50°C to + 105°C IP67/IP69K

#### Web Resources

Download technical resources at: **littelfuse.com/HD** 

## **Ordering Information**

PART NUMBER	VOLTAGE	MAX AMPERAGE	CONNECTOR
880086	12V DC	300A	Deutsch
880088	24V DC	300A	Deutsch

## Accessories

PART NUMBER	DESCRIPTION
880092	Remote Control Switch



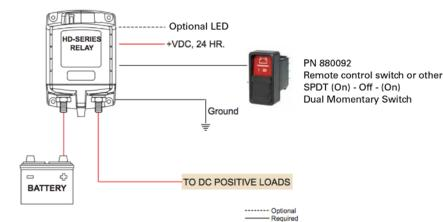
# HD SERIES BI-STABLE RELAYS

#### **Specifications**

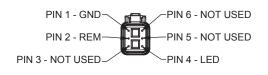
Max Continuous Current Rating	300A (4/0 input/output cable)
Inrush Current Rating (10 Seconds)	1500A (4/0 input/output cable)
Mounting Hardware	M5 or #10
Terminal Hardware	3/8" (Accepts M10 Terminals)
Temperature Range	-50°C to + 105°C
Humidity	0-95% RH
Shock	10G
Vibration	8G
Ingress Rating	IP67/IP69K
Connector	Deutsch 6-position DTM
Ignition Protection	Meets ISO 8846 & SAE J1171
Specifications: Remote control rocker switch PN 880092	

Contura Control Switch	Momentary SPDT (On) -Off- (On)
Temperature Range	-40°C to + 85°C
Mounting Cut-Out	1.45" x 0.83" (36.9 x 21.0mm)
LED Rating	100,000 Hours Half-Life
Ingress Rating	IP67

#### Installation

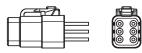


## **Harness Details**



WIRE HARNESS CONNECTOR DEUTSCH DTM SERIES DTM 06-6S







Visit Littelfuse.com for the most up-to-date product information. Littelfuse products are designed for specific applications and should not be used for any purpose (including, without limitation, automotive applications) not expressly set forth in applicable Littelfuse product documentation. Warranties granted by Littelfuse shall be deemed void for products used for any purpose not expressly set forth in applicable Littelfuse product documentation. Warranties granted by Littelfuse shall be deemed void for products used for any purpose not expressly set forth in applicable Littelfuse product documentation. Littelfuse for any claims or damages arising out of products used in applications not expressly intended by Littelfuse as set forth in applicable Littelfuse product documentation.