RT500

www.vishay.com

DIMENSIONS in millimeters

Vishay Sfernice

see

Wirewound Rheostat/Potentiometer



FEATURES

- 500 W at 25 °C
- Vitreous wirewound protection
- Material categorization: For definitions of compliance please www.vishay.com/doc?99912



COMPLIANT

RT500 PANEL CUT OUT DETAILS 143 ± 3.5 93 15 4 holes Ø 5.5 Ø 12 **⋣∃** 10:0.05 S 83 Screw M5 108 60 50 ± 2 AS 50 Mounting side

MECHANICAL SPECIFICATIONS

Mechanical Protection: Vitreous Mechanical Travel: 300° ± 5° Operating Torque: 10 Ncm to 50 Ncm End Stop Torque: 200 Ncm Unit Weight: 1900 g

ENVIRONMENTAL SPECIFICATIONS

Temperature Range: - 55 °C + 320 °C Climatic Category: CCTU 454 CEI 55/200/56

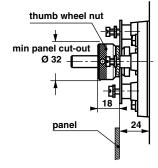
ELECTRICAL SPECIFICATIONS			
Ohmic Range		1 Ω to 33 k Ω	
Tolerance Standard		± 10 %	
Power Rating		500 W at 25 °C	
Variation Law	Standard	Linear	
	On request	Sectorial winding	
Limiting Element Voltage		3500 V	
Dielectric Strength		3500 V _{RMS}	
Insulation Resistance		10 ³ MΩ (500 V _{CC})	

LOCKING DEVICE

This is supplied as an option.

The available spindle length is according to the panel thickness.

Order reference: DBA11



SPINDLES				
Ø mm	DISTANCE TO MOUNTING PLATE mm	SCREW DRIVER SLOT	CODE	
10	50	Without	AS	

Note

For any special requirement on request: spindle flats, etc. Please supply detailed drawing.

Revision: 08-Aug-13

1 For technical questions, contact: sferfixedresistors@vishay.com Document Number: 50030

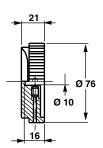
ARE SUBJECT TO SPECIFIC DISCLAIMERS, SET FORTH AT www.vishay.com/doc?91000

Vishay Sfernice

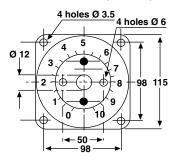
www.vishay.com

PARTICULAR CHARACTERISTICS				
NOMINAL RESISTANCE Ω	MAX. SERVICE VOLTAGE V	MAX. CURRENT THROUGH WIPER A		
1	22.4	22.4		
1.5	27.3	18.2		
2.2	33	15		
3.3	40.6	12.3		
4.7	48.4	10.3		
6.8	58.3	8.57		
10	70.7	7.07		
15	86.5	5.77		
22	105	4.77		
33	128	3.89		
47	153.2	3.26		
68	184.3	2.71		
100	224	2.24		
150	273	1.82		
220	330	1.5		
330	406	1.23		
470	484	1.03		
680	584.8	0.86		
1K	707	0.707		
1.5K	865	0.577		
2.2K	1050	0.477		
3.3K	1283	0.389		
4.7K	1532	0.326		
6.8K	1843	0.271		
10K	2240	0.224		
15K	2730	0.182		
22K	3322	0.151		
33K	3500	0.106		

COMMAND KNOB 60JF (OPTION)

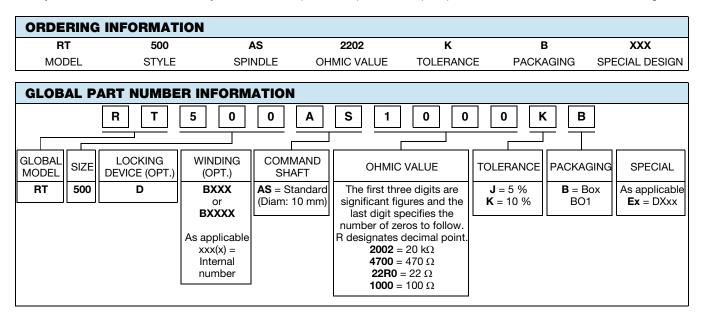


DIAL CG1 15/4T (OPTION)



MARKING

Vishay Sfernice trademark, series, style, ohmic value (in Ω or k Ω), tolerance (in %), maximum current in A, manufacturing date.



Revision: 08-Aug-13

2 For technical questions, contact: <u>sferfixedresistors@vishay.com</u> Document Number: 50030

THIS DOCUMENT IS SUBJECT TO CHANGE WITHOUT NOTICE. THE PRODUCTS DESCRIBED HEREIN AND THIS DOCUMENT ARE SUBJECT TO SPECIFIC DISCLAIMERS, SET FORTH AT www.vishay.com/doc?91000



Vishay

Disclaimer

ALL PRODUCT, PRODUCT SPECIFICATIONS AND DATA ARE SUBJECT TO CHANGE WITHOUT NOTICE TO IMPROVE RELIABILITY, FUNCTION OR DESIGN OR OTHERWISE.

Vishay Intertechnology, Inc., its affiliates, agents, and employees, and all persons acting on its or their behalf (collectively, "Vishay"), disclaim any and all liability for any errors, inaccuracies or incompleteness contained in any datasheet or in any other disclosure relating to any product.

Vishay makes no warranty, representation or guarantee regarding the suitability of the products for any particular purpose or the continuing production of any product. To the maximum extent permitted by applicable law, Vishay disclaims (i) any and all liability arising out of the application or use of any product, (ii) any and all liability, including without limitation special, consequential or incidental damages, and (iii) any and all implied warranties, including warranties of fitness for particular purpose, non-infringement and merchantability.

Statements regarding the suitability of products for certain types of applications are based on Vishay's knowledge of typical requirements that are often placed on Vishay products in generic applications. Such statements are not binding statements about the suitability of products for a particular application. It is the customer's responsibility to validate that a particular product with the properties described in the product specification is suitable for use in a particular application. Parameters provided in datasheets and/or specifications may vary in different applications and performance may vary over time. All operating parameters, including typical parameters, must be validated for each customer application by the customer's technical experts. Product specifications do not expand or otherwise modify Vishay's terms and conditions of purchase, including but not limited to the warranty expressed therein.

Except as expressly indicated in writing, Vishay products are not designed for use in medical, life-saving, or life-sustaining applications or for any other application in which the failure of the Vishay product could result in personal injury or death. Customers using or selling Vishay products not expressly indicated for use in such applications do so at their own risk. Please contact authorized Vishay personnel to obtain written terms and conditions regarding products designed for such applications.

No license, express or implied, by estoppel or otherwise, to any intellectual property rights is granted by this document or by any conduct of Vishay. Product names and markings noted herein may be trademarks of their respective owners.

Material Category Policy

Vishay Intertechnology, Inc. hereby certifies that all its products that are identified as RoHS-Compliant fulfill the definitions and restrictions defined under Directive 2011/65/EU of The European Parliament and of the Council of June 8, 2011 on the restriction of the use of certain hazardous substances in electrical and electronic equipment (EEE) - recast, unless otherwise specified as non-compliant.

Please note that some Vishay documentation may still make reference to RoHS Directive 2002/95/EC. We confirm that all the products identified as being compliant to Directive 2002/95/EC conform to Directive 2011/65/EU.

Vishay Intertechnology, Inc. hereby certifies that all its products that are identified as Halogen-Free follow Halogen-Free requirements as per JEDEC JS709A standards. Please note that some Vishay documentation may still make reference to the IEC 61249-2-21 definition. We confirm that all the products identified as being compliant to IEC 61249-2-21 conform to JEDEC JS709A standards.