2

List of "SFW__R-1/2STE9LF" customer document

DOCUMENT NO.	LIST
10101159(SHEET1)	DOCUMENT LIST
10101159(SHEET2)	CAT.NO.TABLE FOR 1mm SPACING SMT CONNECTOR (SFWR-1/2STLF)
10101159(SHEET3)	1mm SPACING SMT CONNECTOR (SFWR-1ST_LF)
10101159(SHEET4)	1mm SPACING SMT CONNECTOR (SFWR-2ST_LF)
10101159(SHEET5)	CAT.NO.TABLE FOR PLASTIC TAPE PACKAGED 1mm SPACING SMT CONNECTOR (SFWR-1/2STE9LF)
10101159(SHEET6)	PLASTIC TAPE PACKAGED 1mm SPACING SMT CONNECTOR (SFWR-1STE9LF)
10101159(SHEET7)	PLASTIC TAPE PACKAGED 1mm SPACING SMT CONNECTOR (SFWR-2STE9LF)
10101159(SHEET8)	RECOMMENDED CABLE (FPC) (SFWR-1/2ST_)
10101159(SHEET9)	RECOMMENDED CABLE (FFC) (SFWR-1/2ST_)
SC-SFW10	PRODUCT SPECIFICATION
BJM-SFW101	HANDLING PROCEDURES

В

<u>C</u>

Copyright FCI.

mat	'l. co	de				surf ISO '	ace 1302	58/	tole ISO ISO		е	اً ا	ectio	η 1	prod	tuct	fam	ily	i	58RF	.		DDE JP
ltr	ecn	no	dr	date	2			s unla			fied	🔻) [寸	title	<u></u>						L	
A	S09-0	138	DGOH	09-0	4-30		-			,			mm		1mm	SPA	CING	SMT (CONNE	CTOR	DOCUI	AFNT	LIST
В	J09-0	356	M.Y	2009-	-10-2	angle	is Li	inear						-	i				FW				
												scal	.e	$\overline{\chi}$] \	Cut.	NO.	اد .	- W	.!_ ! /	2315	.9LF)	
						dr	MYA	MASHI	7A.	2009-1	10-2	4		B	dwg	no			s	heet	1 o	f 9	size
						engr	MIYA	MASTI	TA	2009-1	10-2		C	. 1			1	010	0115	50			
						chr	5.1	With	p	2009-	10-2		S					Oit	<i>J</i> 1 C	ינע			A4
						appd	1.6	Viele.	450	2009.	10-2		9		type	e P	rodu	ct C	usto	mer	Draw	ing	
she	et	revi	sion	В	В	В	В	В	В	В	В	В											Rev.
inde	x [shee	et	1	2	3	4	5	6	7	8	9											В

form: A4

D

PDM: Rev:B

STATUSReleased

Printed: Oct 03, 2009



CAT. NO. & DIMENSIONS

NO. OF		DII	MENSION	IS (NOT	E2)
CONTACTS (n)	CAT. NO.	A ± 0.2	B ± 0.2	C ± 0.2	D ± 0.1
4	SFW4R-1/2STLF	9.8	8.6	3.0	5.3
5	SFW5R-1/2STLF	10.8	9.6	4.0	6.3
6	SFW6R-1/2STLF	11.8	10.6	5.0	7.3
7	SFW7R-1/2STLF	12.8	11.6	6.0	8.3
8	SFW8R-1/2STLF	13.8	12.6	7.0	9.3
9	SFW9R-1/2STLF	14.8	13.6	8.0	10.3
10	SFW10R-1/2STLF	15.8	14.6	9.0	11.3
11	SFW11R-1/2STLF	16.8	15.6	10.0	12.3
12	SFW12R-1/2STLF	17.8	16.6	11.0	13.3
13	SFW13R-1/2STLF	18.8	17.6	12.0	14.3
14	SFW14R-1/2STLF	19.8	18.6	13.0	15.3
15	SFW15R-1/2STLF	20.8	19.6	14.0	16.3
16	SFW16R-1/2STLF	21.8	20.6	15.0	17.3
17	SFW17R-1/2STLF	22.8	21.6	16.0	18.3
18	SFW18R-1/2STLF	23.8	22.6	17.0	19.3
19	SFW19R-1/2STLF	24.8	23.6	18.0	20.3
20	SFW20R-1/2STLF	25.8	24.6	19.0	21.3
21	SFW21R-1/2STLF	26.8	25.6	20.0	22.3
22	SFW22R-1/2STLF	27.8	26.6	21.0	23.3
23	SFW23R-1/2STLF	28.8	27.6	22.0	24.3
24	SFW24R-1/2STLF	29.8	28.6	23.0	25.3
25	SFW25R-1/2STLF	30.8	29.6	24.0	26.3
26	SFW26R-1/2STLF	31.8	30.6	25.0	27.3
27	SFW27R-1/2STLF	32.8	31.6	26.0	28.3
28	SFW28R-1/2STLF	33.8	32.6	27.0	29.3
29	SFW29R-1/2STLF	34.8	33.6	28.0	30.3
30	SFW30R-1/2STLF	35.8	34.6	29.0	31.3

SERIES NAME

NO. OF CONTACTS

RIGHT ANGLE TYPE

FUR FPC/FFC, CUNTACT
DIRECTION

1. LOWER CONTACT TYPE
2. UPPER CONTACT TYPE
FOR AUTOMATIC MOUNTING

(SMT)

PACKAGE STYLE

LEAD FREE

NOTES

- 1. THIS PRODUCT IS THE CONNECTOR USED FOR FPC/FFC AND COPES WITH AUTOMATIC MOUNTING (SMT).
- 2. SEE PART DRAWINGS FOR DIMENSIONS A~D.

mat	'l. c	ode	_			302	\vee	ISO		1	proj	ectio	on 1	broc	duct	far	nily		58R	F	- 1	DDE JP
ltr	ecn	no	dr	date	toler	ance	s unle	ss wise	speci	fied	7	ノ <u> </u>	7	title	2 ^			TADI				
В					—angle	s l	.inear					חח	- N						E FO			OR
											scal	e	\propto	(Cat. No. SFWR-1/2STLF)						LF)		
					dr	MY	<u>AHASUZ,</u>	74		10-2	4			dwg	no			S	sheet	2 01	9	size
					engr	HIF	144592	7A	2069-	10-2		C					101	011	59			ΙΛ.
					chr	S:	Wehr		2009-	10-2	397						101	011				A4
					appd	1.0	Ynelow	Pathonson J.	2009	~10mZ		2		type	<u> </u>	rodi	uct (Custo	mer	Draw	ing	
she	et	revis	sion																			Rev.
inde	ΣX	shee	<u>:</u> †																			В

form: A4

D

PDM: Rev:B

STATUSReleased

Printed: Oct 03, 2009

<u>C</u>

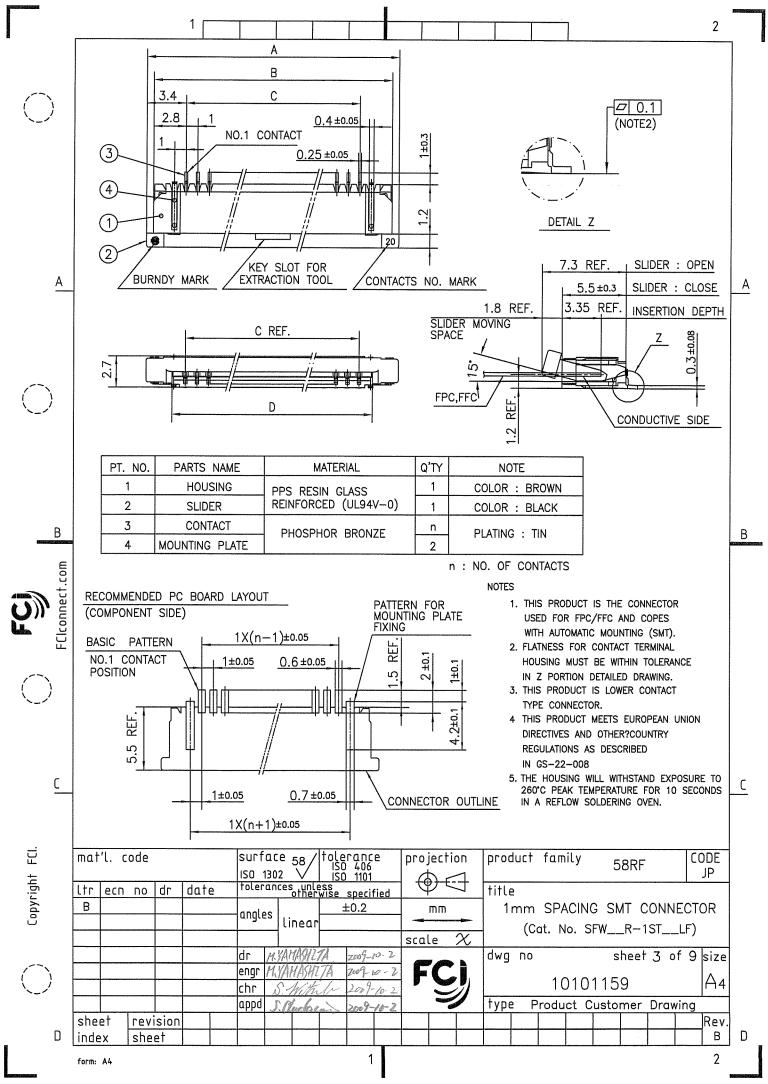
D

В

<u>C</u>

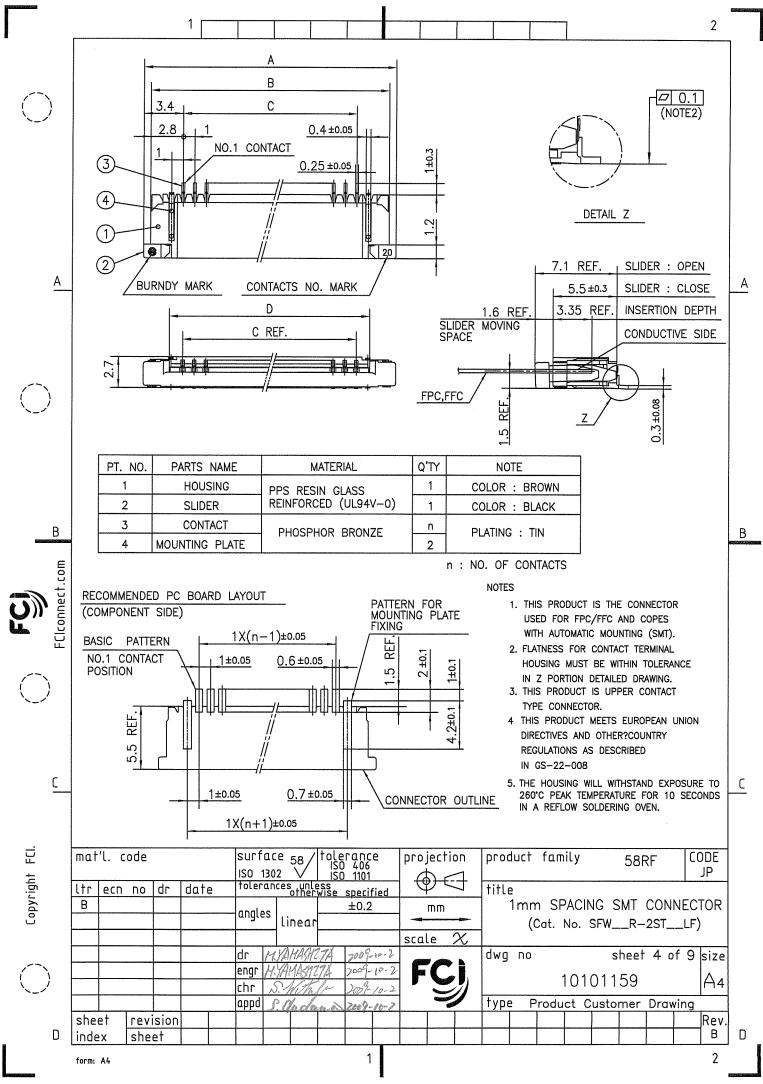
В

Copyright FCI.



PDM: Rev:B STATUS Released

TUS:Released Printed: Oct 03, 2009



PDM: Rev:B STATUS Rele

STATUS Released

Printed: Oct 03, 2009

В

C

D

CAT. NO. & DIMENSIONS

NO. OF	CAT. NO.	DIMENS	SIONS (N	OTE3)
CONTACTS (n)	(NOTE2)	E MAX.	F ± 0.3	G ± 0.1
4	SFW4R-1/2STE9LF	22.4	16	
5	SFW5R-1/2STE9LF	30.4	24	
6	SFW6R-1/2STE9LF	30.4	24	
7	SFW7R-1/2STE9LF	30.4	24	
8	SFW8R-1/2STE9LF	30.4	24	
9	SFW9R-1/2STE9LF	30.4	24	
10	SFW10R-1/2STE9LF	30.4	24	
11	SFW11R-1/2STE9LF	30.4	24	
12	SFW12R-1/2STE9LF	30.4	24	
13	SFW13R-1/2STE9LF	38.4	32	28.4
14	SFW14R-1/2STE9LF	38.4	32	28.4
15	SFW15R-1/2STE9LF	38.4	32	28.4
16	SFW16R-1/2STE9LF	38.4	32	28.4
17	SFW17R-1/2STE9LF	50.4	44	40.4
18	SFW18R-1/2STE9LF	50.4	44	40.4
19	SFW19R-1/2STE9LF	50.4	44	40.4
20	SFW20R-1/2STE9LF	50.4	44	40.4
21	SFW21R-1/2STE9LF	50.4	44	40.4
22	SFW22R-1/2STE9LF	50.4	44	40.4
23	SFW23R-1/2STE9LF	50.4	44	40.4
24	SFW24R-1/2STE9LF	50.4	44	40.4
25	SFW25R-1/2STE9LF	50.4	44	40.4
26	SFW26R-1/2STE9LF	50.4	44	40.4
27	SFW27R-1/2STE9LF	50.4	44	40.4
28	SFW28R-1/2STE9LF	62.4	56	52.4
29	SFW29R-1/2STE9LF	62.4	56	52.4
30	SFW30R-1/2STE9LF	62.4	56	52.4

CAT. NO. SFW (n) R -1 ST E9 LF SERIES NAME NO. OF CONTACTS RIGHT ANGLE TYPE FOR FPC/FFC. WITH CABLE LOCK MECHANISM CONTACT DIRECTION 1. LOWER CONTACT TYPE 2. UPPER CONTACT TYPE FOR AUTOMATIC MOUNTING (SMT) TAPE PACKAGING FOR E9 -(500pcs PER REEL) LEAD FREE

NOTES

- 1. THIS PRODUCT IS THE CONNECTOR USED FOR FPC/FFC AND COPES WITH AUTOMATIC MOUNTING (SMT).
- 2. THIS CATALOG NO. INDICATES PLASTIC TAPE PACKAGED CONNECTOR.
- 3. SEE PART DRAWINGS FOR DIMENSIONS E~G.

<u> </u>																			-	
mat	nat'l. code surface 58 tolerance ISO 406 ISO 1302 tolerance ISO 1011 tr ecn no dr date tolerances otherwise specified								jectio	on 1	prod	duct	fam	ily	58	8RF			JP	
ltr	ecn	ΠO	dr	date	tolerai	nces unl other	ess Wise	specified	9			title	P C∆T	NO.	TARL	E FOR	PLΔC	TIC T	ΔPF	
В					angles			•	- 1	mm		P	ACKAG	SED 1	mm S	SPACIN	G SM	IT CO	NNEC	TOR
									sca	Le	X	(Cat. No. SFWR-1/2						31631	-1)	
					dr /	(.YAHASH?	7A	2009-10-2				dwg	no			sh	eet	5 0	f 9	size
					engr //	ISAHASHI S AGA	IA_	2009-10-	F	Ç			10101159				59			A4
					appd	S. aleeda.	/see	2007-10-1	₹			type	2 P	rodu	ct C	ustom	ner	Draw	ing	
she	et	revi	ision																	Rev.
inde	ΣX	she	et																	В

PDM: Rev:B

form: A4

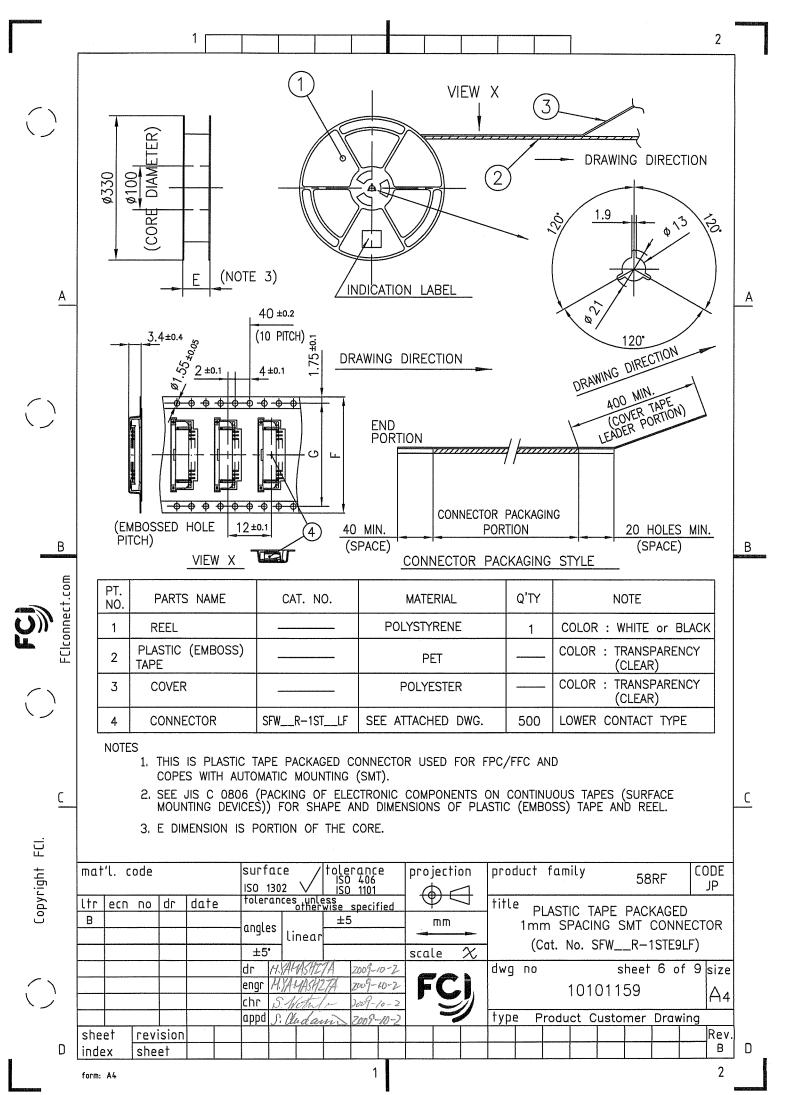
STATUS Released

Printed: Oct 03, 2009

D

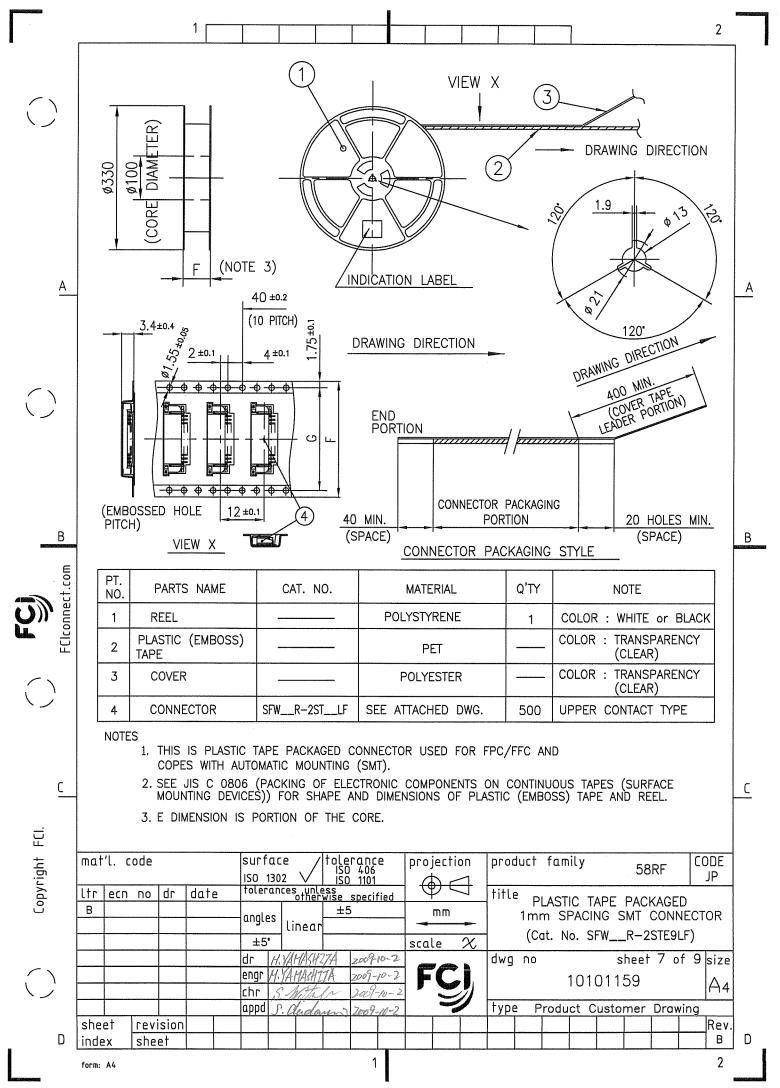
 C

Α



PDM: Rev:B **STATUSReleased**

Printed: Oct 03, 2009



PDM: Rev:B

STATUS**Released** Print

Printed: Oct 03, 2009

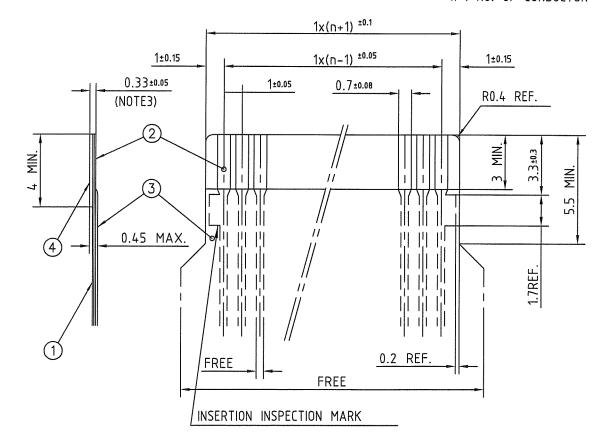


Α

В

RECOMMENDED CABLE (FPC)

n: NO. OF CONDUCTOR



PT. NO.	PARTS NAME	MATERIAL	THICKNESS (um)
1	BASE FILM	POLYIMIDE OR POLYESTER OR EQUAL	25
2	CONDUCTOR	COPPER FOIL(PLATING:SOLDER 1um MIN.)	35
3	OVERLAY	POLYIMIDE OR POLYESTER OR EQUAL	
4	SUPPORTING TAPE	POLYESTER OR POLYIMIDE OR EQUAL	188

NOTES

- 1. NO BURR AT EACH PORTION.
- 2. NO PEELING IN COMMON USE.
- 3. TOTAL THICKNESS LIMIT OF EACH MATERIAL (INCLUDING ADHESIVE AGENT) IS SPECIFIED.

mat	ľl. c	ode	·····		surfa	ce 58/	toler	ance 406	projed	tion	produ	uct fo	ımily		58RI	F	COI	
					ISO 13	102 V	ISO	1101	-	\Box						·	ل ا	Р
ltr	ecn	ΠO	dr	date	tolera	nces unle other	ess Wise s	pecified		7	∫ title							
В								•	mr	n		R	ECOMN	MENDE	ED C	ABLE		
					—angles	` linear						(Cat	. No. 5	SFW	.R-1	/2	_)	
									scale	\propto	1	`				,	-,	
					dr /	y,YAHASWZ	7A :	2009-10-2			dwg	по		s	heet	8 of	9 s	size
					engr /	1. SAHASHI	7A i	1009-10-2					1 () 1	011	50			
					chr ,	S. W. Th.	/pr .	2009-10-2					101	UIII	59			A4
					appd	S. Oluda	ivers.	2009-10-8	· •		type	Pro	duct (Custor	mer	Drawi	ng	
she	et	revi	sion														F	Rev.
inde	Σ	she	<u>e</u> †															В

form: A4

PDM: Rev:B

STATUSReleased

Printed: Oct 03, 2009

D

D

Copyright FCI.

C

()

A

()

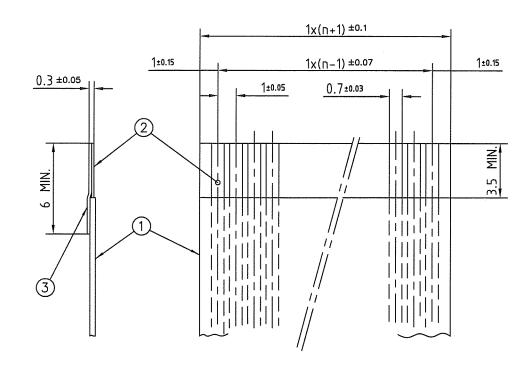
В

()



RECOMMENDED CABLE (FFC)

n: NO. OF CONDUCTOR



PT. NO.	PARTS NAME	MATERIAL	NOTE
1	INSULATOR	FLAME RESISTING POLYESTER OR EQUAL	
2	CONDUCTOR	COPPER FOIL	PLATING:TIN OR SOLDER 1um MIN.
3	SUPPORTING TAPE	FLAME RESISTING POLYESTER OR EQUAL	

NOTES

- 1. NO BURR AT EACH PORTION.
- 2. NO PEELING IN COMMON USE.

mat	'l. c	ode			surfa: ISO 130	02 🗸	ISC		project	ion 1	produ	ct	family	/	58	RF	CODE JP
ltr	ecn	ΠO	dr	date	tolerar	nces unle other	ess Wise	specified	Ψ	7	title						_
В									mm				REC(OMME	1DFD	CABL	_
					-angles	linear						(Cat. N	o. SFV	VR-	-1/2)
									scale	\propto		•				•	
					dr M	YAYASA i	74	Z009-10-2			dwg	٥٥			sheet	9 of	9 size
					engr //	1.YAHASHI	TA	2009-10-2	FÇ				10	101	150		
					chr ,	S-Wither	Par	2009-10-2			1		10	101	109		Α
					appd	S. Olavelero	Care	2009-10-2			type	Pr	oduct	Cust	omer	Drawi	ng
she	et	rev	ision														Re\
inde	X	she	et														В

form: A4

PDM: Rev:B

STATUSReleased

Printed: Oct 03, 2009

В

С

FCI.

C

()

A

()

В

Copyright FCI.



D