Plastic-Shelled Waterproof Connectors for Outdoor Use

HR41 Series



■Features

1. Weather-resistant and waterproof connectors for outdoor use

Lightweight, outdoor, waterproof connectors that utilize stout plastic shells that are also resistant to corrosive weather.

2. Waterproof ability

With its IP68 rating, it is guaranteed to ensure a waterproof seal while in the mated state.

3. Operator-friendly bayonet-locking system

Single action locking mechanism, its bayonet-lock makes it easier to complete the connection even in the dark.

4. Field wire connection applicable

Wire crimping type is operator-friendly and has an easy-to-assemble structure suited for wire connecting work in the field.

5. Compatible with general-purpose tools

Crimp terminals can be connected to wire using crimping tools in accordance with JIS C 9711.

6. Specialized sequence structure

3-step sequence structure design for 5-pin plugs protects the system in case of hot plugging.

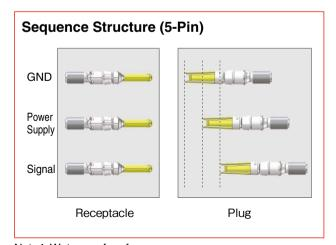
7. Gold plated contacts

Gold plated terminal contacts provide a reliable connection.

8. Safety standards

Certifications pending on various safety standards.





Note* Waterproof performance

IPx8: Immersion in water 2m deep for 14 days. IPx7: Immersion in water 1m deep for 30 minutes.

■Product specification

Doting	Rated current	3-pin: 20A 5-pin: 10A	Service temperature range	-40°C to +85°C
Rating	Rated voltage	3-pin: AC 400V, DC 400V 5-pin: AC 600V, DC 400V	Storage temperature range	-10℃ to +60℃

Item	Specification	Condition	
1. Contact resistance	2mΩ or lower	Measure at DC 1A	
2. Insulation resistance	5,000MΩ or higher	Measure at DC 500V	
3. Voltage resistance	No flashover or breakdown	3-pin: AC 4,260V × 1 min 5-pin: AC 2,200V × 1 min	
4. Vibration resistance No temporary electric interruption for $10\mu s$ or longer		Frequency 10-500-10Hz/cycle Half amplitude 0.75mm, 5 min/cycle 10 cycles each in 3 axis directions	
5. Impact resistance	No temporary electric interruption for 10 μ s or longer	Acceleration 490m/s², duration 11ms, 3 cycles each in 3 axis directions	
6. Repeated motions	Contact resistance 4mΩ or lower	50 cycles of repeated motions	
7. Temperature cycle Insulation resistance 5,000MΩ or higher		-55°C × 30 min → room temp. × 2-3 min → 85°C × 30 min → room temp. × 2-3 min × 5 cycles	
8. Salt water spray	No functional problem	Exposure to 5% salt water spray \times 1,000 hours in a mated condition	
Humidity resistance (in steady state)	Insulation resistance: $50M\Omega$ or higher (at high temperatures), $500M\Omega$ or higher (in dry conditions)	Temperature 40°C, Humidity 90-95%RH \times 96 hours	
10. Water pressure resistance	No water seepage into the connector	Immersed in water 2m deep for 14 days in a mated condition	

■Materials

Item	Material	Treatment	Remarks
Insulator Polyamide resin, PBT resin			UL94V-0
Terminal	Copper alloy	Partially gold plated	
O-ring, gasket	Silicon rubber		

■Product Number Structure

Type codes imbedded in a part number will tell you about the product specifications.

●Connectors

$$\frac{\mathsf{HR41}}{\bullet} - \frac{25}{2} \frac{\mathsf{W}}{\bullet} \frac{\mathsf{B}}{\bullet} \frac{\mathsf{P}}{\bullet} \frac{\mathsf{A}}{\bullet} - \frac{3}{2} \frac{\mathsf{S}}{\bullet} \frac{\mathsf{C}}{\bullet} \frac{(**)}{\bullet}$$

Crimp terminals

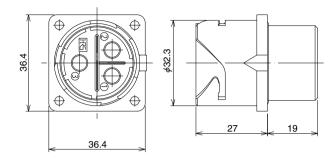
$$\frac{HR41}{0} - \frac{S}{0} \frac{C}{0} - \frac{1}{0} \frac{2}{0} \frac{1}{0} \frac{(**)}{0}$$

Series name: HR41	8 Terminal shape S: female terminal,		
2 Shell size: 25	P: male terminal		
3 Special property W: waterproof type	Terminal connection type		
4 Lock mechanism B: bayonet lock	10 List additional specifications following (01), (02)		
Shell type P: plug,R: receptacle,	1 Terminal form 1: pin terminal		
J: jack	Shape 2: distinguish between different terminal		
6 Serial code	shapes in the same size by 1, 2, 3		
Pole No.: 3, 5	Plating on contacts 1: gold plating		

■3-Pin Type

● Receptacle (Screw-fastened Type)



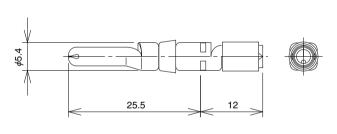


Product No.	HRS No.	Pole No.
HR41-25WBR-3PC	CL141-0006-0	0

*Note: The above product can be mated with male terminals.

●Male terminals





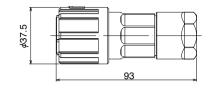
Туре	Product No.	HRS No.	Thickness of gold plating on contacts	Applicable wires (to satisfy the requirements 1, 2, 3)
	HR41-PC-111	CL141-0002-0	0.2 <i>μ</i> m	Conductor cross sectional area: 3.3-5.5mm² Conductor diameter: 3.1mm or smaller
Din to wain al	HR41-PC-111(01)	CL141-0002-0-01	0.76 <i>µ</i> m	3) Covered wire diameter: 6mm or smaller (AWG #10-#12)
Pin terminal	HR41-PC-121	CL141-0004-5	0.2 <i>μ</i> m	Conductor cross sectional area:1.3-2.5mm² Conductor diameter: 2.0mm or smaller
	HR41-PC-121(01)	CL141-0004-5-01	0.76 <i>µ</i> m	3) Covered wire diameter: 6mm or smaller (AWG #14-#16)

*One pack contains 3 connectors.

●Plug





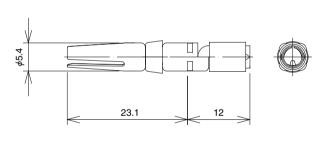


Product No.	HRS No.	Pole No.	Applicable cable	Remarks
HR41-25WBPD-3SC	CL141-0023-0	3	φ9.0±0.6	_
HR41-25WBPE-3SC	CL141-0024-2	3	φ10.1±0.6	_
HR41-25WBPF-3SC	CL141-0026-8	3	φ13.5±0.7	_

*Note: The above products can be mated with female terminals.

●Female terminals





Туре	Product No.	HRS No.	Thickness of gold plating on contacts	Applicable wires (to satisfy the requirements 1, 2, 3)
	HR41-SC-111	CL141-0001-7	0.2 <i>μ</i> m	 Conductor cross sectional area: 3.3-5.5mm² Conductor diameter: 3.1mm or smaller
	HR41-SC-111(01)	CL141-0001-7-01	0.76 <i>µ</i> m	3) Covered wire diameter: 6mm or smaller (AWG #10-#12)
Pin terminal	HR41-SC-121	CL141-0003-2	0.2 <i>μ</i> m	 Conductor cross sectional area: 1.3-2.5m Conductor diameter: 2.0mm or smaller
Pin terminal	HR41-SC-121(01)	CL141-0003-2-01	0.76 <i>µ</i> m	3) Covered wire diameter: 6mm or smaller (AWG #14-#16)
	HR41-SC-141	CL141-0008-6	0.2 <i>μ</i> m	 Conductor cross sectional area: 5.5-6.5mm² Conductor diameter: 3.4mm or smaller
	HR41-SC-141(01)	CL141-0008-6-01	0.76 <i>µ</i> m	3) Covered wire diameter: 6mm or smaller (AWG #10)

*One pack contains 3 connectors.

**Note: HR41-SC-151 has a different terminal structure than the following connectors, HR41-SC-111, HR41-SC-121, and HR41-SC-141. Please pay attention to the combined use of these connectors.

■5-Pin Type

●Nut-fastened back mount type



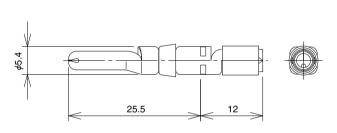
	432.3
46(HEX)	48.3

Product No.	HRS No.	Pole No.
HR41-25WBRA-5PC	CL141-0010-8	5

*Note: The above product can be mated with male terminals.

●Male terminal





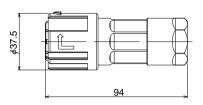
	Type	Product No. HRS No.		Thickness of gold	Applicable wires
	Type	Floduct No.	TINO NO.	plating on contacts	(to satisfy the requirements 1, 2, 3)
	Pin terminal HR41-PC-151			1) Conductor cross sectional area: 0.75-2.5mm ²	
		HR41-PC-151	CL141-0012-3	0.2 <i>μ</i> m	2) Conductor diameter: 2.4mm or smaller
					3) Covered wire diameter: 6mm or smaller
					(AWG#14-#18)

*One pack contains 5 connectors.

●Plug





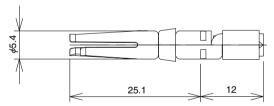


Product No.	HRS No.	Pole No.	Applicable cable	Remarks
HR41-25WBP-5SC	CL141-0009-9	5	φ11±0.3	3-step sequence

*Note: The above product can be mated with female terminals.

●Female terminal







Туре	Product No.	HRS No.	Thickness of gold plating on contacts	Applicable wires (to satisfy the requirements 1, 2, 3)
Pin terminal	HR41-SC-151	CL141-0011-0	0.2 <i>μ</i> m	1) Conductor cross sectional area: 0.75-2.5mm² 2) Conductor diameter: 2.4mm or smaller 3) Covered wire diameter: 6mm or smaller (AWG #14-#18)

^{*}One pack contains 5 connectors.

**Note: HR41-SC-151 has a different terminal structure than the following connectors, HR41-SC-111, HR41-SC-121, and HR41-SC-141. Please pay attention to the combined use of these connectors.

■Tool

Туре	Product name	HRS No.
Terminal extracting tool	HR41-TP	CL150-0256-9



Recommended crimping tools

♦Manual-type crimping tools

Tool maker	Product No.
Hozan Tool Industrial Co., Ltd.	P-75
LOBTEX Co., Ltd.	AK15A
NICHIFU Co., Ltd.	NH11

◆Air-type crimping tool

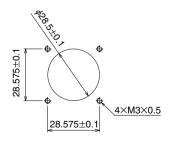
Tool maker	Product No.	
Izumi Products Company	AC-5N.D. Dies: No.1 head	

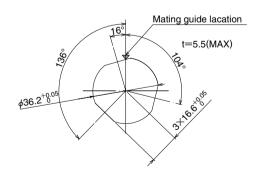




*Note: Please maintain your crimping tools in accordance with the manufacturer's instruction manuals.

■Dimensional drawing for receptacle panel mounting holes





USA:

HIROSE ELECTRIC (U.S.A.), INC. Headquarters

2688 Westhills Court, Simi Valley, CA 93065-6235

Phone: +1-805-522-7958 Fax: +1-805-522-3217 http://www.hiroseusa.com

THE NETHERLANDS: HIROSE ELECTRIC EUROPE B.V.

Hogehillweg #8 1101 CC Amsterdam Z-0

Phone: +31-20-6557460 Fax: +31-20-6557469 http://www.hiroseeurope.com

CHINA:

HIROSE ELECTRIC TRADING (SHANGHAI) CO., LTD.

1601, Henderson Metropolitan, NO.300 , East Nanjing Road, Huangpu District, Shanghai, China 200001

Phone: +86-21-6391-3355 Fax: +86-21-6391-3335 http://www.hirose-china.com.cn

HONG KONG:

HIROSE ELECTRIC HONGKONG TRADING CO., LTD.

Room 1001, West Wing, Tsim Sha Tsui Centre, 66 Mody Road, Tsim Sha Tsui East, Kowloon, Hong Kong

Phone: +852-2803-5338 Fax: +852-2591-6560

http://www.hirose-hongkong.com.hk

SINGAPORE:

HIROSE ELECTRIC SINGAPORE PTE. LTD.

10 Anson Road #26-1 International Plaza 079903

Phone: +65-6324-6113 Fax: +65-6324-6123

http://www.hirose-singapore.com.sg

MALAYSIA:

HIROSE ELECTRIC SINGAPORE PTE. LTD (Representative office)

1-10-07, Suntech @ Penang Cybercity (1164),Lintang Mayang Pasir 3,11950, Bayan Baru, Penang, Malaysia.

Phone: +604-619-2564 Fax: +604-619-2574 http://www.hirose.com/sg/

USA:

HIROSE ELECTRIC (U.S.A.), INC. San Jose Office

3255 Scott Boulevard, Building 7, Suite 101 Santa

Clara, CA 95054

Phone: +1-408-253-9640 Fax: +1-408-253-9641 http://www.hiroseusa.com

GERMANY:

HIROSE ELECTRIC EUROPE B.V. German Branch

Herzog-Carl-Strasse 4 D-73760 Ostfildern

(Scharnhauser Park) Phone: +49-711-4560-02-1 Fax: +49-711-4560-02-299 http://www.hirose.de

CHINA:

HIROSE ELECTRIC TRADING (SHANGHAI) CO., LTD. Beijing Branch

A1001, Ocean International Center, Building 56# East 4th Ring Middle Road, Chao Yang District, Beijing, 100025

Phone: +86-10-5165-9332 Fax: +86-10-5908-1381 http://www.hirose-china.com.cn

TAIWAN:

HIROSE ELECTRIC TAIWAN CO., LTD.

103 8F, No.87, Zhengzhou Rd., Taipei

Phone: +886-2-2555-7377 Fax: +886-2-2555-7350 http://www.hirose-taiwan.com.tw

INDIA:

HIROSE ELECTRIC SINGAPORE PTE. LTD. Bangalore Liaison office

Unit No.03, Ground Floor, Explorer Building International Tech Park Whitefield Road, Bangalore 560066 Karnataka, India

Phone: +65-6324-6113 Fax: +65-6324-6123

http://www.hirose-singapore.com.sg

USA:

HIROSE ELECTRIC (U.S.A.), INC. Detroit Office (Automotive)

37677 Professional Center Drive, Suite #100C

Livonia, MI 48154 Phone: +1-734-542-9963 Fax: +1-734-542-9964 http://www.hiroseusa.com

UNITED KINGDOM:

HIROSE ELECTRIC EUROPE B.V. UK Branch

22 Vincent Avenue, Crownhill Business Centre,

Crownhill, Milton Keynes, MK8 0AB Phone: +44-1908-305750

Fax: +44-1908-305768 http://www.hirose.co.uk

CHINA:

HIROSE ELECTRIC TECHNOLOGIES (SHENZHEN) CO., LTD.

Room 09-13, 19/F, Office Tower Shun Hing Square, Di Wang Commercial Centre 5002, ShenNanDong Road, ShenZhen City, Guangdong Province, 518008

Phone: +86-755-8207-0851 Fax: +86-755-8207-0873 http://www.hirose-china.com.cn

KORFA

HIROSE KOREA CO., LTD.

1261-10, Jeoungwhang-Dong, Shihung-City,

Kyunggi-Do 429-450

Phone: +82-31-496-7000,7124 Fax: +82-31-496-7100 http://www.hirose.co.kr

INDIA:

HIROSE ELECTRIC SINGAPORE PTE. LTD Delhi Ligison Office

Suite No. 606 5th Floor SB Tower 1A/1 Sector 16 A Filmcity Noida 201301 Uttar Pradesh-India

Phone: +91-120-4804917 Fax: +91-120-4804949 http://www.hirose.com/sg/



HIROSE ELECTRIC CO.,LTD.

6-3,Nakagawa Chuoh-2-Chome,Tsuzuki-Ku,Yokohama-Shi 224-8540,JAPAN TEL: +81-45-620-3526 Fax: +81-45-591-3726

http://www.hirose.com

http://www.hirose-connectors.com