


#### Panels/nets mounted with enclosure profile

- Cut XCBL ..×44 and XCEP ..×5/10×44 to desired lengths: Drill holes for fastener yokes XCAF 44 and for assembly of the enclosure profiles (1).
- Mount XCFF 44×130 onto all vertical beams (2).
- Assemble the entire framework (3).
- Mount nets/panels with XCEP ..×5/10×44 onto the framework (4).
- Assemble the door framework and then the nets/panels. Premount the handle onto the XCEP ..×10×44 before assembling it onto the framework (5).
- Mount the hinge to the framework and then the door profile. Please note that it is necessary to mill away 5 mm from XCEP ..×10×44 before mounting the hinges (6).
- Finally, install the ball latch lock kit and security switch kit.



FlexLink XC 47

### **Enclosure profile**

Profile for enclosures

Aluminium, anodized For mounting panels and nets to all standard profiles with a min. width of 44 mm

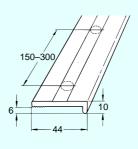
Mounting:

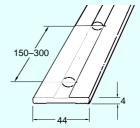
MF6S 6×16 (for 6 mm

panels) XCAN 6

XCEP 3×10×44 Edge profile, length 3 m XCEP L×10×44 Edge profile, length to order

XCEP 3×5×44 Inner profile, length 3 m XCEP L×5×44 Inner profile, length to order





## **Profile for sliding door**

Profile for sliding door

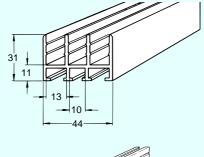
Aluminium, anodized

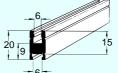
Mounting: MLC6S 6×12 XCAN 6 (profile), or MC6S 6×14 BRB 6,4×12 and M6M 6 (angle bracket)

XLFL 3 Length 3 m XLFL L Length to order

**XLFR 3** Slide strip for sliding doors

Length 3 m
Polyvinyl chloride



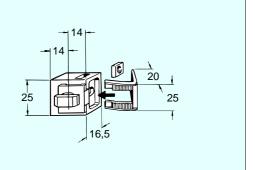


48 XC FlexLink

#### **Multiblock**

**XCAM 14** Multiblock, assembly

Including polyamide clamp and M6 square nut Polyamide



**XCET 25** 

EPDM rubber, black

XCET 3 A Rim strip

Length 3 m

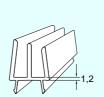
XCET 3 C Net strip

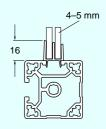
Polyvinyl chloride, grey

Length 3 m

XCET 3 D Sliding door profile

Polyvinyl chloride, grey





-5, mm

**Enclosure strips** 

Rubber strip for panels Length 25 m

Polyvinyl chloride, grey

Length 3 m

XC

#### **Door accessories**

# **XCAH 50** Hinge Including rotatable guide lugs Polyamide Mounting: MLC6S 6×12 (2) XCAN 6 (2) -88 **XCAH 110 A** Hinge kit Including the necessary mounting hardware Aluminium, anodized 0 **XDEH 160** Handle assembly Including adapter plate for XC Polyamide Mounting: MC6S 5×20 (2) XCAN 5 (2) 160 XCEL 60 B Ball latch lock kit Kit includes the necessary mounting hardware Aluminium, anodized 51 XCEL 60 W Security switch kit Kit includes the necessary mounting hardware Aluminium, anodized For security switch Schmersal AZ 15/16-B1 Security switch is not included -50

50 XC FlexLink

#### **Door accessories**

**XCEL 60 BA** Ball latch lock kit Aluminium, anodized Including ball latch and the necessary mounting hardware Security switch kit Aluminium, anodized **XCEL 60 WA** Including the necessary mounting hardware For security switch Schmersal AZ 15/16-B1 Security switch is not included Ц

XC

FlexLink XC 51