

Subject to technical modification without notice. Typographical and other errors do not justify any claim for damages. Stand: $11/98 e \ Copyright @ 1998 OKW Gehäusesysteme KG Germany (http://www.okw.com)$

<u>OKW</u>

METTEC DESK CASES

METTEC DESK CASES offer you a high degree of stability. Aluminium-diecastings are used for the bezel. An additional asset of the design is the increased attenuation against electromagnetic disturbances.



NEW FEATURE!

All side extrusions now include multiple guide grooves for PCBs, chassis etc. See dimensional details of each model. (Some photographs in this catalogue do not show this feature yet.)

STANDARD COLOURS

Off-white, RAL 9002. Anthracite, RAL 7016.

MATERIAL


Bezel die-castings, aluminium. Extrusions, base and top panel, and the side panels (on METTEC cases 150 mm high), in aluminium.

STANDARD FINISH

All parts – except accessories – painted with fine texture powder polyester paint 75-105 μm .

CUSTOMISING

See page 40.



HIGH STRENGTH, VARIABILITY; GOOD DESIGN

The METTEC CASE system is a new concept in metal enclosures for small desktop and portable electronics equipment.

You can choose from two different versions to find the case which meets your requirements and applications perfectly:

- Version A with simple extruded rear panel.
- Version B with rear bezel and rear panel. The raised edge shields the electronic parts and interfaces.

Optionally with handle bar for carrying and ergonomic sloping positions of the unit. With strong push button mechanism, giving 30 degrees indexing.

This robust case series is available in 4 different plan sizes and heights of 50, 85, 120 and 150 mm. You can choose from 46 individual types.

Masked internal faces as well as additional contact points guarantee a high degree of shielding. For more information see page 39.

Guide ridges in the side extrusions allow mounting of PCBs in several positions.

APPLICATIONS

The different sizes allow a wide range of applications. As a desktop or portable unit for interior applications, e.g. measuring and control technology, medical field and laboratory technology, peripheral equipment for computers and networking, industrial control etc.

ACCESSORIES

The large range of accessories is available to increase the versatility of the case programme.
See pages 16-17.



This illustration shows the masked contact surfaces of each component:

- (1) Rear bezel
- ② Top panel (the same on base panel)
- (3) Side extrusion
- 4 Contact points in the base and top panel
- ⑤ Front bezel, masked area for contact with the front panel (the same contact area is also on ①)
- (6) Earth stud
- 7 Rear panel

METTEC DESK CASES Overall view



VERSION A - with ex	truded rear panel	VERSION B – with rear bezel	and rear panel
5 0 MM HIGH Widths Depths 160 130 230 180 250 250 350 250 See pages 8-9. See pages 8-9.			
85 MM HIGH Widths Depths 160 130 230 180 250 250 350 250 See pages 10-11.			85 MM HIGH Widths Depths 230 193 250 263 350 263 See pages 10-11.
1 2 0 MM HIGH Widths Depths 230 180 250 250 350 250 See pages 12-13.			120 MM HIGH Widths Depths 230 193 250 263 350 263 See pages 12-13.
			150 MM HIGH Widths Depths 250 263 350 263 See pages 14-15.
VERSION AH - with 6	extruded rear panel and handle bar	VERSION BH – with rear beze	el, rear panel and handle bar
85 MM HIGH Widths Depths 230 180 See pages 10-11.			85 MM HIGH Widths Depths 230 193 See pages 10-11.
120 MM HIGH Widths Depths 250 250 See pages 12-13.			120 MM HIGH Widths Depths 250 263 See pages 12-13.



METTEC DESK CASES 50 MM HIGH

The 50 mm height is the lowest size METTEC desk case.
Ideal for electronics equipment with small front panel components i.e. LED's, push buttons, membrane

ASSEMBLY

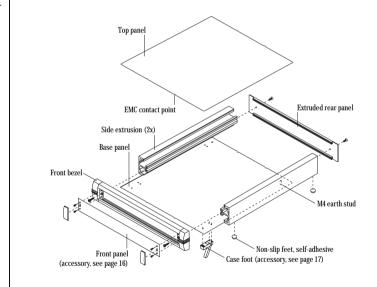
kevboards etc.

Case design assembled by four M4 screws. The side extrusions are located by a recess in the rear of the bezel and fixed with two screws. At the rear is an extruded rear panel mounted with two screws. The base and top panels are captured by horizontal slots.

All cases are supplied assembled and include four non-slip self-adhesive feet. Base panels are prepunched for the case feet (separate article, see accessory page 17). An M4 earth stud is fitted to the base panels.



SUPPLY



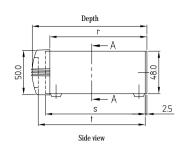
VERSION A

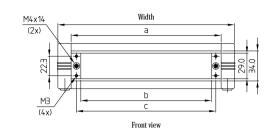
With extruded rear panel.

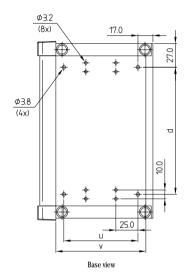
		METTEC	50 MM I	HIGH																	
Part	No.	Version	Outside	dimensio	ns in mm	Insi	de din	nensio	ns in	mm											
anthracite	off-white		Height	Width	Depth	a	b	c	d	e	f	g	h	j	k	l	r	S	t	u	v
M 57 16 004	M 57 16 007	A	50	160	130	130	108	118	104	158	-	111	116	130	158	118	110	113	122	84	102
M 57 23 004	M 57 23 007	A	50	230	180	200	178	188	174	228	-	181	186	200	228	188	160	163	172	134	152
M 57 25 004	M 57 25 007	A	50	250	250	220	198	208	194	248	-	201	206	220	248	208	230	233	242	204	222
M 57 35 004	M 57 35 007	A	50	350	250	320	298	308	294	348	-	301	306	320	348	308	230	233	242	204	222

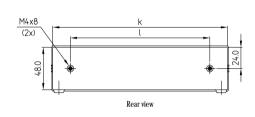
METTEC DESK CASES 50 MM HIGH

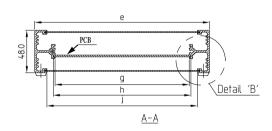


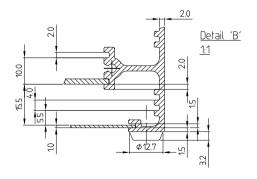














METTEC DESK CASES 85 MM HIGH

Ideal size for electronics equipment with front panel LCD modules, LED's, push buttons, membrane keyboards etc.

ASSEMBLY

Case design assembled by eight M4 screws. The side extrusions are located by a recess in the rear of the bezel and fixed with screws. At the rear of version A/AH is an extruded rear panel. The rear panel (Version B/BH) is assembled with four additional screws. The base and top panels are captured by horizontal slots in the case. All cases are supplied assembled and include four non-slip self-adhesive feet. Base panels are pre-punched for the case feet (accessory, see page 17). An M4 earth stud is fitted to the base panels.

VERSION A

With extruded rear panel.

VERSION AH

Version A with handle bar.

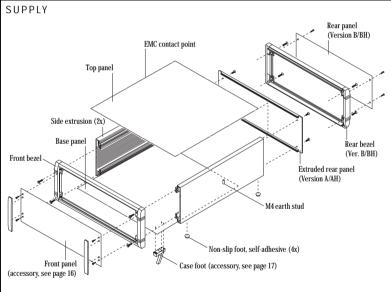
VERSION B

With rear bezel and rear panel.

VERSION BH

Version B with handle bar.



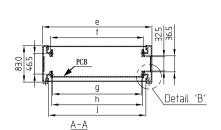


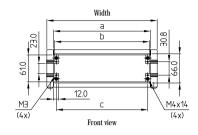
		METTEC	85 MM I	HIGH																	
Part	No.	Version	Outside	dimensio	ns in mm	Insi	de din	nensio	ns in	mm											
anthracite	off-white		Height	Width	Depth	a	b	c	d	e	f	g	h	j	k	l	r	s	t	u	v
M 57 16 104	M 57 16 107	A	85	160	130	130	125	118	104	158	121	111	116	130	158	118	110	113	122	84	102
M 57 23 104	M 57 23 107	A	85	230	180	200	195	188	174	228	191	181	186	200	228	188	160	163	172	134	152
M 57 23 124	M 57 23 127	AH	85	230	180	200	195	188	174	228	191	181	186	200	228	188	160	163	172	134	152
M 57 23 114	M 57 23 117	В	85	230	193	200	195	188	174	228	191	181	186	200	-	188	153	163	181	134	-
M 57 23 134	M 57 23 137	BH	85	230	193	200	195	188	174	228	191	181	186	200	-	188	153	163	181	134	-
M 57 25 104	M 57 25 107	A	85	250	250	220	215	208	194	248	211	201	206	220	248	208	230	233	242	204	222
M 57 25 114	M 57 25 117	В	85	250	263	220	215	208	194	248	211	201	206	220	-	208	223	233	251	204	-
M 57 35 104	M 57 35 107	A	85	350	250	320	315	308	294	348	311	301	306	320	348	308	230	233	242	204	222
M 57 35 114	M 57 35 117	В	85	350	263	320	315	308	294	348	311	301	306	320	-	308	223	233	251	204	-

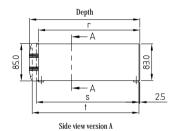
For aluminium front panels, case feet with or without tilt legs and PCB mounting accessories see pages 16-17.


METTEC DESK CASES 85 MM HIGH

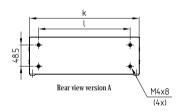


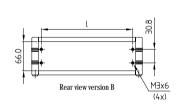


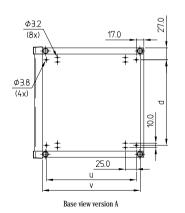


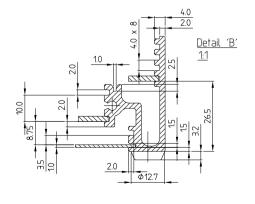














METTEC DESK CASES 120 MM HIGH

Comfortable case size for electronics equipment with large front panel LCD modules, LED's, push buttons, membrane keyboards etc.

ASSEMBLY

Case design assembled by eight M4 screws. The side extrusions are located by a recess in the rear of the bezel and fixed with screws. At the rear of version A/AH is an extruded rear panel. The rear panel (Version B/BH) is assembled with four additional screws. The base and top panels are captured by horizontal slots in the case.

All cases are supplied assembled and include four non-slip self-adhesive feet. Base panels are pre-punched for the case feet (separate article, accessory see page 17). An M4 earth stud is fitted to the base panels.

VERSION A

With extruded rear panel.

VERSION AH

Version A with handle bar.

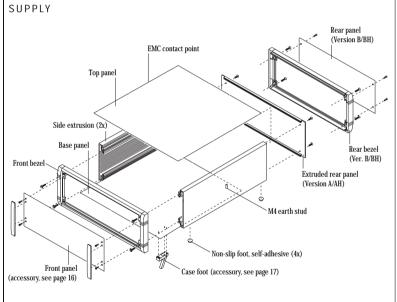
VERSION B

With rear bezel and rear panel.

VERSION BH

Version B with handle bar.

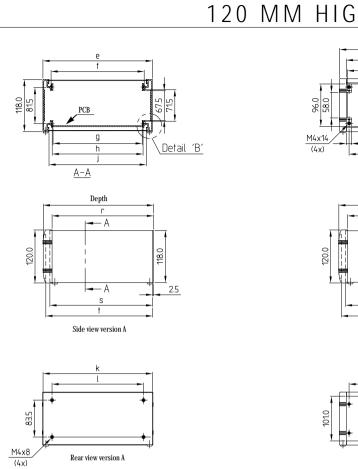


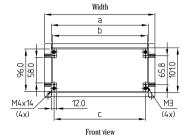


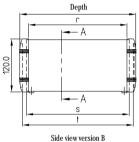
		METTEC	120 MM	HIGH																	
Part	No.	Version	Outside	dimensio	ns in mm	Insi	de dir	nensio	ns in	mm											
anthracite	off-white		Height	Width	Depth	a	b	c	d	e	f	g	h	j	k	l	r	S	t	u	v
M 57 23 204	M 57 23 207	A	120	230	180	200	195	188	174	228	191	181	186	200	228	188	160	163	172	134	152
M 57 23 214	M 57 23 217	В	120	230	193	200	195	188	174	228	191	181	186	200	-	188	153	163	181	134	-
M 57 25 204	M 57 25 207	A	120	250	250	220	215	208	194	248	211	201	206	220	248	208	230	233	242	204	222
M 57 25 224	M 57 25 227	AH	120	250	250	220	215	208	194	248	211	201	206	220	248	208	230	233	242	204	222
M 57 25 214	M 57 25 217	В	120	250	263	220	215	208	194	248	211	201	206	220	-	208	223	233	251	204	-
M 57 25 234	M 57 25 237	BH	120	250	263	220	215	208	194	248	211	201	206	220	-	208	223	233	251	204	-
M 57 35 204	M 57 35 207	A	120	350	250	320	315	308	294	348	311	301	306	320	348	308	230	233	242	204	222
M 57 35 214	M 57 35 217	В	120	350	263	320	315	308	294	348	311	301	306	320	-	308	223	233	251	204	-

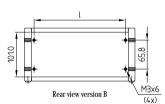
METTEC DESK CASES 120 MM HIGH

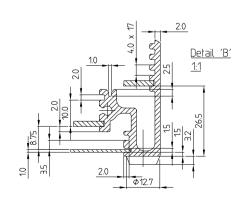


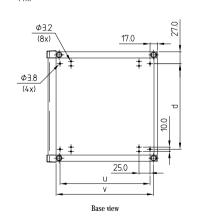














METTEC DESK CASES 150 MM HIGH

Large size METTEC DESK CASES for electronics equipment with multiple internal components and large front panel LCD modules, LED's, push buttons, membrane kevboards etc.

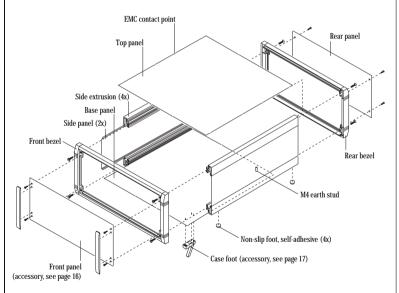
ASSEMBLY

Case design assembled by eight M4 screws. The side extrusions are located by a recess in the rear of the bezel and fixed with screws. The rear panel is assembled with four additional screws. Side panels are fitted to vertical slots in each pair of side extrusions, and the top and base panels are captured by horizontal slots in each of the case components.

All cases are supplied assembled and include four non-slip self-adhesive feet. Base panels are pre-punched for the case feet (separate article, see accessory page 17). An M4 earth stud is fitted to the base panels.



SUPPLY



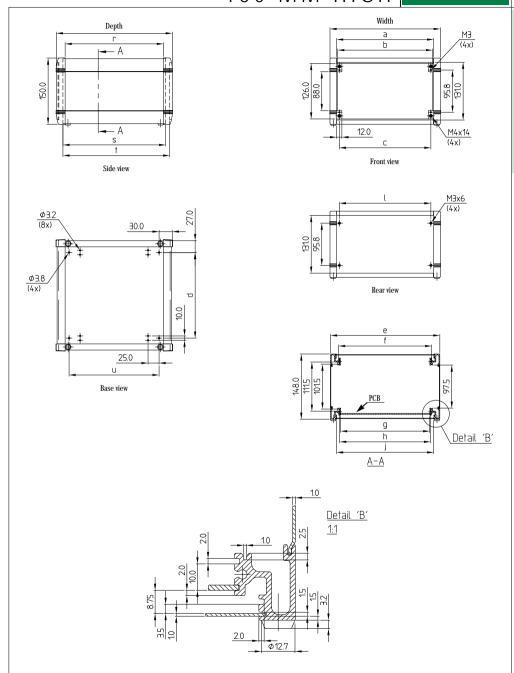
VERSION B

With rear bezel and rear panel.

		METTEC	150 MM	HIGH																	
Part	No.	Version	Outside	Outside dimensions in mm		Insi	de din	nensio	ns in	mm											
anthracite	off-white		Height	Width	Depth	a	b	c	d	e	f	g	h	j	k	l	r	S	t	u	v
M 57 25 314	M 57 25 317	В	150	250	263	220	215	208	194	248	211	201	206	220	-	208	223	233	251	204	-
M 57 35 314	M 57 35 317	В	150	350	263	320	315	308	294	348	311	301	306	320	-	308	223	233	251	204	-

METTEC DESK CASES 150 MM HIGH







ACCESSORIES FOR METTEC DESK CASES

FRONT PANEL KIT

These panels fit directly to the front bezels and are recessed for convenient mounting of membrane keyboards, display modules, control switches etc.

Two trims are supplied with each kit. These clip on to the front panels and hide the fixing screws for a clean frontal appearance. They also give a location area for membrane keyboards.

Material:

Front panel anodised aluminium, 2 mm. Trims in ABS, light grey RAL 7035.

Supply:

1 front panel

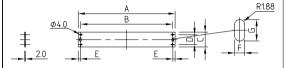
(four M3x6mm pozi screws supplied with each case for mounting these panels) 2 trims

SEPARATE TRIMS

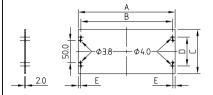
Two plastic trims are supplied with each front panel kit, however, for custom front panels the trims can be ordered as separate items.

Supply: 1 trim





for case height 120 / 150 mm



Part No.	
M 57 00 601	ŀ
M 57 00 607	ŀ
M 57 00 612	ŀ
M 57 00 617	Ĺ
M 57 00 602	L
M 57 00 608	Ļ
M 57 00 613	ŀ
M 57 00 618 M 57 00 610	ŀ
M 57 00 615	ŀ
M 57 00 620	ŀ
M 57 00 616	ľ
M 57 00 621	L
	l
	ı

FRONT	PANEL	KIT						
For case	e	Panel dim	ensions in	mm				
Height	Width	A	В	C	D	E	F	G
50	160	129.5	118	33.6	22.3	5.75	3.8	8.2
50	230	199.5	188	33.6	22.3	5.75	3.8	8.2
50	250	219.5	208	33.6	22.3	5.75	3.8	8.2
50	350	319.5	308	33.6	22.3	5.75	3.8	8.2
85	160	129.5	118	65.1	30.8	5	3.8	15.2
85	230	199.5	188	65.1	30.8	5	3.8	15.2
85	250	219.5	208	65.1	30.8	5	3.8	15.2
85	350	319.5	308	65.1	30.8	5	3.8	15.2
120	230	199.5	188	100.1	65.8	5	-	-
120	250	219.5	208	100.1	65.8	5	-	-
120	350	319.5	308	100.1	65.8	5	-	-
150	250	219.5	208	130.1	95.8	5	-	-
150	350	319.5	308	130.1	95.8	5	-	-
SEPAR	ATE TRI	MS (for cu	stomised f	ront panels)			
For case	e height		Supply					

SET ANATE TRANS (for customised front panels)							
For case height	Supply						
50 mm	1 piece (2 pieces required)						
85 mm	1 piece (2 pieces required)						
120 mm	1 piece (2 pieces required)						
150 mm	1 piece (2 pieces required)						

ACCESSORIES FOR METTEC DESK CASES



VERSION I

- 4 foot mouldings.
- 4 non-slip rubber inserts.
- 4 self tapping screws.

VERSION II

As above but also including 2 tilt legs.



CASE FEET

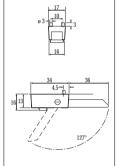
These optional case feet replace the standard non-slip feet provided with each case. They are mounted to prepunched holes in the base panels (case version A/AH and B/BH).

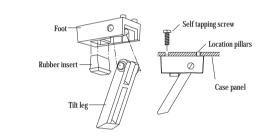
Available in two versions: With or without tilt legs.

Standard colours: Off-white, RAL 9002. Black, RAL 9005. (rubber insert pebble grey)

Material:

Foot mouldings and tilt feet ABS (UL 94 HB).

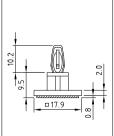




CASE FEET

Version	Colour
I	off-white
II	off-white
I	black
II	black







PCB CLIP

Simple accessory for mounting PCBs and other components at any position in the case. Self adhesive pad for fast installation.

Suitable for PCBs 1.6 mm thick with 4 mm dia. hole.

Material: Polyamide.

Supply: 1 PCB clip.

Part No.

METTEC EUROCARD CASES





METTEC EUROCARD CASES

METTEC EUROCARD CASES are designed for applications using standard Eurocard size PCBs.

STANDARD COLOURS

Off-white, RAL 9002. Anthracite, RAL 7016.

MATERIAL

Bezel die-castings, aluminium. Extrusions, base, top and rear panels, in aluminium.

STANDARD FINISH

All parts – except accessories – painted with fine texture powder polyester paint 75-105 µm.

CUSTOMISING

Cases can be easily customised to suit your application i.e. different depths, machining of holes, different colours, silk screen printing etc. For more information see page 40.



VERSION B

All Eurocard cases are version B with rear bezel and flat rear panel.



STYLISH, STRONG, EUROCARD MOUNTING, EMC SHIELDING

METTEC EUROCARD CASES are robust and attractive housings for Eurocard based systems. Up to five Eurocards can be fitted into each case. The attractive front and rear bezel design will enhance the look of today's electronics.

There is a choice of two versions:

- For single Eurocards: $100 \times 160 \text{ mm}$ or $100 \times 220 \text{ mm}$ (see pages 22 to 23)
- For double Eurocards: 233.4x 160 mm or 233.4x 220 mm (see pages 24 to 25)

These cases accept Eurocards which conform to the international standard DIN 41612.

Eight cases in the range all 50 mm high. Removable rear panel included. Supplied ready assembled.

Masked internal connecting faces along with contact points on the top and base panels ensure a high degree of EMC shielding. For more information see page 39.


APPLICATIONS

The METTEC EUROCARD CASES are suitable for many different types of electronic systems i.e. test and measurement, computer peripherals, medical instruments, industrial control devices etc

ACCESSORIES



Front panels: To protect operating elements and membrane keyboards, the front panel is recessed



Mounting kit: For fitting a Eurocard to the front panel.

METTEC EUROCARD CASES





SINGLE EUROCARD CASES

For mounting single Eurocard size PCBs:

- 100 x 160 mm
- 100 x 220 mm

See pages 22-23.



DOUBLE EUROCARD CASES

For mounting double Eurocard size PCBs:

- 233.4 x 160 mm
- 233.4 x 220 mm

See pages 24-25.



EMC SHIELDING

Internal faces are masked to be free of paint. This ensures interconnection between components for high EMC performance.

For more information see page 39.




METTEC SINGLE EUROCARD CASES

Designed to accept single DIN 41612 Eurocards 100 x 160 and 100 x 220 mm in five horizontal positions.

ASSEMBLY

Very robust construction in aluminium assembled by four M4 screws. The case extrusion also incorporates enclosed vertical guide positions for hidden components and devices. For high shielding attenuation all internal parts are masked and interlock with each other. The front panel mounting face on the bezel is also masked for electrical contact.

All cases are supplied assembled and include the fixings for the accessory front panels and four nonslip self-adhesive feet.



ACCESSORIES

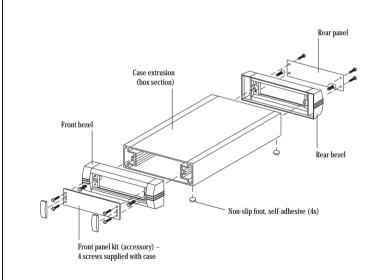
FRONT PANEL KIT:

Supplied with two trims which hide the fixing screws and allow easy assembly of membrane keyboards.

EUROCARD MOUNTING KIT:

For mounting a Eurocard to the front panel. Mounting details see page 26.

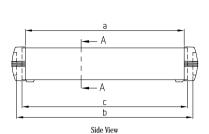
SUPPLY

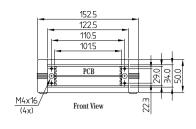


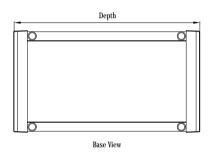
		METTEC SINGLE	EUROC	ARD CA	SES									
Part	No.	For	Outside	dim. in m	ım	Inside d	im. in mn	n						
anthracite	off-white	Eurocard	Height	Width	Depth	a	b	c						
M 57 14 054	M 57 14 057	100 x 160 mm	50	152.5	220	180	206.5	190						
M 57 15 054	M 57 15 057	100 x 220 mm	50	152.5	280	240	266.5	250						
		ACCESSORIES												
		Article		Applicat	ion / Supply									
M 57 (00 622	Front panel kit	2 mm an	odised alumin	ium; 1 fro	nt panel,	2 ABS trims RAL 7035 to hide the fixing screws							
M 57 (00 017	Eurocard mounting l	at	for mou	for mounting a front panel to the Eurocard, 2 mounting blocks and required screws									

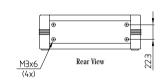
METTEC SINGLE EUROCARD CASES

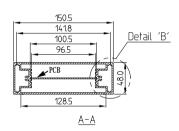


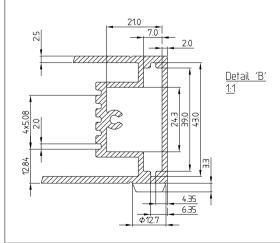


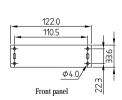















Designed to accept double DIN 41612 Eurocards 233.4 x 160 mm and 233.4 x 220 mm in five horizontal positions.

ASSEMBLY

Very robust construction in aluminium assembled by four M4 screws. The side extrusions also incorporate enclosed vertical guide positions for hidden components and devices. For high shielding attenuation all internal parts are masked and interlock with each other. The front panel mounting face on the bezel is also masked for electrical contact.

All cases are supplied assembled and include the fixings for the accessory front panels and four nonslip self-adhesive feet.

METTEC DOUBLE EUROCARD CASES



ACCESSORIES

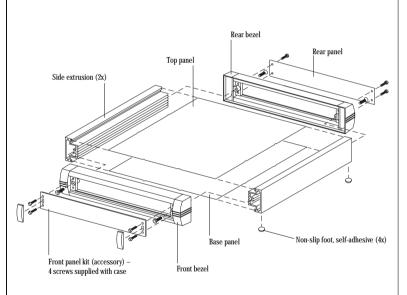
FRONT PANEL KIT:

Supplied with two trims which hide the fixing screws and allow easy assembly of membrane keyboards.

EUROCARD MOUNTING KIT:

For mounting a Eurocard to the front panel. Mounting details see page 26.

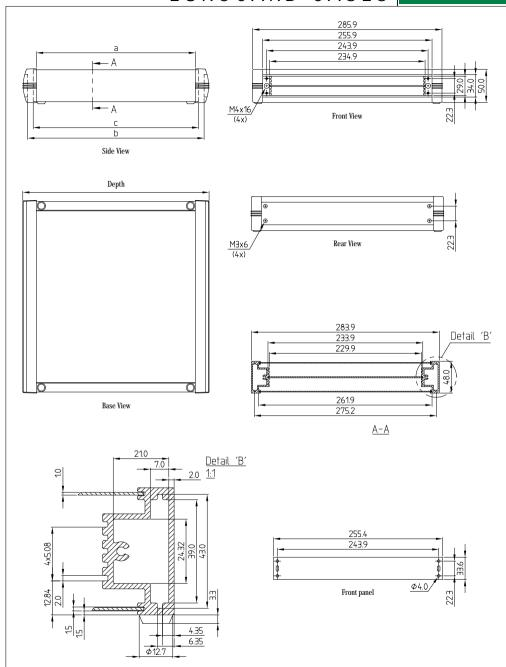
SUPPLY



		METTEC DOUBLE	EUROC	ARD CA	ASES					
Part	No.	For	Outside	dim. in m	ım	Inside d	im. in mn	1		
anthracite	off-white	Eurocard	Height	Width	Depth	a	b	c		
M 57 27 054	M 57 27 057	233.4 x 160 mm	50	286	220	180	206.5	190		
M 57 28 054	M 57 28 057	233.4 x 220 mm	50	286	280	240	266.5	250		
		ACCESSORIES								
		Article		Applicat	ion / Supply					
M 57 (M 57 00 623 Front panel kit				odised alumin	ium; 1 fro	nt panel,	2 ABS trims RAL 7035 to hide the fixing screws		
M 57 (Eurocard mounting l	for mounting a front panel to the Eurocard, 2 mounting blocks and required screws								

METTEC DOUBLE EUROCARD CASES







ACCESSORIES FOR EUROCARD CASES

EUROCARD MOUNTING KIT

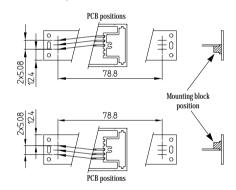
For applications where the PCB must be fitted to the front panel e.g. plug-in units, this kit provides the necessary parts. The front panel must be drilled as per these drawings so that the mounting block is aligned with the selected guide rail in the case.



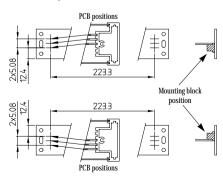
Supply:

2 mounting blocks. 4 M2.5 fixings. Drilling instuctions.

SINGLE EUROCARD CASE Drill two holes in front panel ø 2.8 CSK ø 5.5 x 90°



DOUBLE EUROCARD CASE Drill two holes in front panel ø 2.8 CSK ø 5.5 x 90°



Part No.

M 57 00 017